

WINE DISPLAY CASE

Specification Sheet



SPECIFICATIONS

CHAR Products has over 20 years experience designing, engineering and manufacturing Wine Display cases. Our products reside all over the United States, in some of the most prestigious establishments.

Each display is custom designed to each clients specifications. Every client option request is taken and engineered into the design. Each element is evaluated for performance and conformity to ETL/NSF7/UL safety standards. Each case is tested and certified at our facility before shipment.

Contact our sales team and see what we can do for your next Wine Display case project.

- Must select Self contained (SC) or Remote Refrigeration (RR)
- Refrigerant will be R404A/R448A in all self contained units
- Consult factory for custom sizes
- Engineering collaboration with factory required on (RR) units







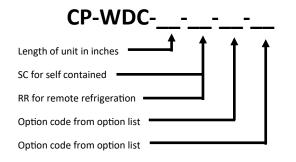
CHAR Products, LLC

Ph.	702-489-9888	

Fax. 702-489-9898

ITEM NO	
QUANTITY	
JOB NAME	
JOB NO	

PART NUMBER DESIGNATION



STANDARD FEATURES

- Stainless steel interior and exterior
- Foamed in place high density CFC Free Polyurethane insulation
- 6" Legs
- Heavy duty CHAR proprietary door hinging
- Glass doors, thermal dual pane, LI glass
- Stylish full height door handles
- Door Locks
- Standard tubular wine racking
- Standard non UV– LED lighting
- Two year warranty: parts & labor

OPTIONS

OPTION	DESCRIPTION		
CODE			
WDR	CUSTOM RACKING OPTIONS		
CLED	CUSTOM LED LIGHTING OPTIONS		
СС	CUSTOM INTERIOR/EXTERIOR FINISH		
GNG	GLASS OPTIONS		
SZR	SINGLE ZONE REFRIGERATION		
DZR	DUAL ZONE REFRIGERATION		
MZR	MULTI ZONE REFRIGERATION		

CONSULTANT APPROVAL:

Website: www.charprd.com

Email: info@charprd.com N. Las Ve

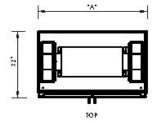
N. Las Vegas, NV 89030

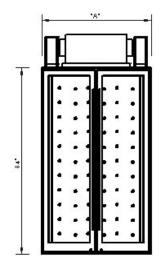
2915 Losee Rd. Ste 106

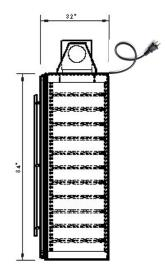
© copyright 2024



MODEL #	LENGTH	ELECTRIC	SHIPPING
	Α	(SC)	WEIGHT
		MODELS	ESTIMATED
CP-WDC-36-SC	36"	120V-1PH-15A	1,100 LBS
CP-WDC-48-SC	48"	120V-1PH-15A	1,250 LBS.
CP-WDC-60-SC	60"	120V-1PH-15A	1,400 LBS.
CP-WDC-72-SC	72"	120V-1PH-15A	1,550 LBS.







SIDE

INSTALLATION INSTRUCTIONS

1. Observe all local and national codes.

2. This appliance is manufactured for commercial use ONLY. It is NOT intended for residential indoor use.

FRONT

3. We upgrade our products regularly and in doing so, materials, specifications, and model numbers are subject to change without notice.

CHAR Products, LLC	Ph. 702-489-9888	Website: www.charprd.com	2915 Losee Rd. Ste 106
CHAR Froducts, LLC	Fax. 702-489-9898	Email: info@charprd.com	N. Las Vegas, NV 89030